
Fusible Wirewound Resistors



WA84F

- Predictable fusing characteristics
- Flameproof protection
- Suitable for pulse and fuse applications

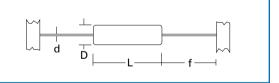


Electrical Data

		WA84F
Power rating at 25°C	watts	2.0
Power rating at 70°C	watts	1.6
Resistance range	ohms	0R2 to 30R
Limiting element voltage	volts	100
Isolation voltage	volts	350
TCR (-55°C to 155°C)	ppm/°C	≤1 Ω:350 >1 Ω:100
Resistance tolerance	%	5
Values		E24 preferred
Thermal impedance	°C/watt	90
Ambient temperature range	°C	- 55 to 155

Physical Data

Dimensions (mm) and Weight (g)							
					PCB	Min	
					mounting	bend	
Type	L max	D max	f min	d nom	centres	radius	Wt.nom
WA84F	14.5	5.2	23.6	0.8	20.3	1.2	1.1



Construction

A high purity ceramic substrate is assembled with interference fit end caps to which are welded the termination wires. The resistive element is wound on the substrate and welded to the caps. Cement protection is applied to the resistor body before marking with indelible ink.

Marking

Resistors are colour coded with five bands. Four of the bands are used to indicate value and tolerance, with IEC62 colours being used. A fifth yellow band denotes fusibility.

Solvent Resistance

The body protection and marking are resistant to all normal industrial cleaning solvents suitable for printed circuits.

Terminations

Material Solder-coated copper wire

Strength The terminations meet the requirements of

IEC 68.2.21.

Solderability The terminations meet the requirements of

IEC 115-1, Clause 4. 17. 3. 2.

Flammability

The resistor coating will not burn under any condition of applied temperature or component overload.

General Note

Welwyn Components reserves the right to make changes in product specification without notice or liability. All information is subject to Welwyn's own data and is considered accurate at time of going to print.

A subsidiary of TT electronics plc

© Welwyn Components Limited · Bedlington, Northumberland NE22 7AA, UK
Telephone: +44 (0) 1670 822181 · Facsimile: +44 (0) 1670 829465 · Email: info@welwyn-tt.com · Website: www.welwyn-tt.com

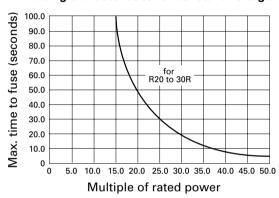
WA84F

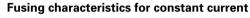


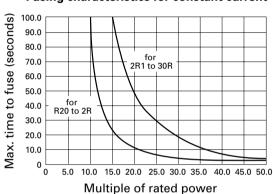
Performance Data

		Maximum	Typical
Load at rated power: 1000 hrs at 25 or 70°C	∆ R%	5.0	3.0
Dry heat: 1000 hrs at 200°C	∆ R%	5.0	3.0
Derating from rated power at 25°C		zero at 275°C	
Short term overload - 2.5 x rated power for 5 seconds	∆ R%	5.0	2.0
D.H.S.S.	∆ R%	5.0	2.0
Climatic	∆ R%	5.0	1.0
Pulse handling		Data available by request	

Fusing characteristics for constant voltage







Packaging

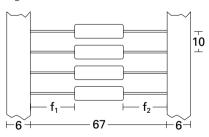
The standard method of packaging is taped in ammo packs. Can be provided on reels by request.

The critical dimensions are shown in figure 2.

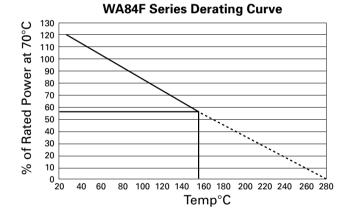
Component wires will not protrude beyond the outside edge of the tapes.

Alternative packaging available by special request are detailed in table opposite.

Figure 2



Body Location $f_1 - f_2 \le 1.4 \text{ mm}$



Standard Quantities Per Package

Туре	WA84F
Reel	1000
Large ammo pack	1000

Туре	b	С
WA84F	67	10